Complementary & Supplementary Angles

- 1) Find the pair of angles that are supplementary.
- a) 92°, 54° b) 22°, 88° c) 171°, 23° d) 164°, 16°

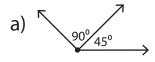
- 2) Which of the following is a complement of 72° ?
 - a) 19°

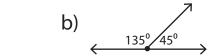
b) 28⁰

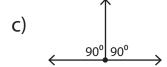
c) 18°

d) 21°

3) Which pair of angles is not supplementary?

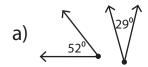


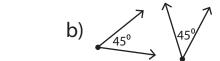


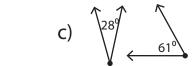


- 4) Find the pair of angles that are not complementary.
 - a) 14° , 76° b) 47° , 43° c) 81° , 19° d) 62° , 28°

- 5) Which of the following is a pair of complementary angles?







- 6) Which of the following is a supplement of 122°?
 - a) 58°

b) 38°

c) 28°

d) 48⁰