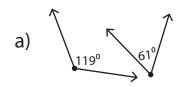
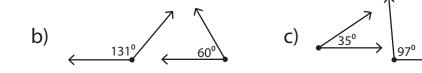
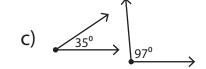
Supplementary Angles

1) Which pair of angles is supplementary?







2) Fi

a

3) W

a

4)

Preview

Become a member to unlock unrestricted access to both printable and online worksheets.

www.tutoringhour.com

- 68°, 112° b) 93°, 87° c) 119°, 43° d) 39°, 141°

- 5) Which of the following is a supplement of 137°?
 - a) 34⁰
- b) 43°

c) 51°

d) 62°