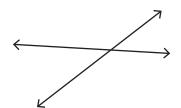
## **Vertical Angles**

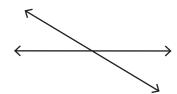
A) Mark the vertically opposite angles in each pair of intersecting lines.

1)

B)



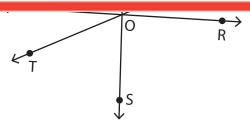
2)



## Preview

Become a member to unlock unrestricted access to both printable and online worksheets.

www.tutoringhour.com



- 1) ∠TOS:
- 2) ∠ROT: \_\_\_\_\_
- 3) ∠ROQ: \_\_\_\_\_
- 4) ∠QOS: \_\_\_\_\_
- 5) ∠POU: \_\_\_\_\_
- 6) ∠POR: \_\_\_\_\_