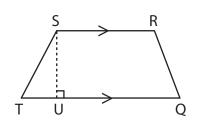
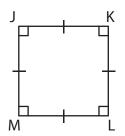
## **Area of Mixed Shapes**

Find the area of each shape. (use  $\pi = 3.14$ )

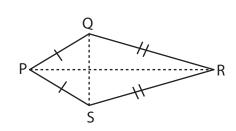
1)



2)



3)



Ar

Preview

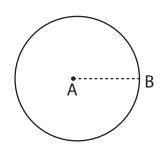
4)

Become a member to unlock unrestricted access to both printable and online worksheets.

۸.

www.tutoringhour.com

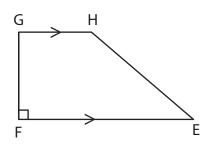
7)



AB = 15 yd

Area =

8)

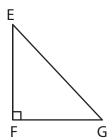


GH = 7 ft, FE = 18 ft,

$$GF = 10 ft$$

Area = \_\_\_\_\_

9)



EF = 14 in, FG = 11 in

Area = \_\_\_\_\_