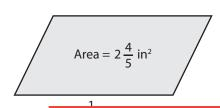
## Finding the Base or Height

Find the base or height of each parallelogram.

1)

2)

3)



 $4\frac{3}{8} \text{ yd}$  Area = 10 yd<sup>2</sup>

Area =  $\frac{3}{4}$  ft<sup>2</sup>  $\frac{5}{6}$  ft

Heig

## Preview

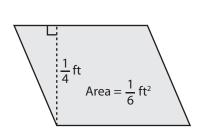
4)

Become a member to unlock unrestricted access to both printable and online worksheets.

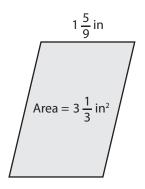
Ва

www.tutoringhour.com

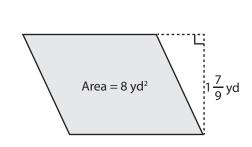
7)



8)



9)



Base = \_\_\_\_

Height =

Base = \_\_\_\_\_