Finding the Base or Height

Find the base or height of each parallelogram.

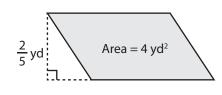
1)

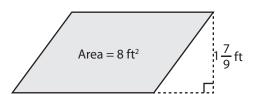
Ba

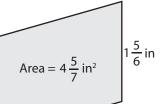
4)

2)

3)







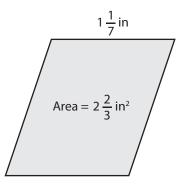
Preview

Become a member to unlock unrestricted access to both printable and online worksheets.

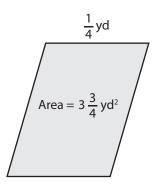
www.tutoringhour.com

7)

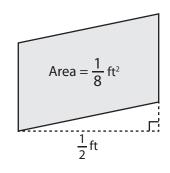
Ba



8)



9)



Height = ____

Base =