Equal Groups

Write a division equation to describe each model.

1)















_____ ÷ ____ = ____ groups

2)

Preview

Become a member to unlock unrestricted access to both printable and online worksheets.

4)

3)



















_____ ÷ ____ = ____ groups


5)





















____ ÷ ___ = ___ groups