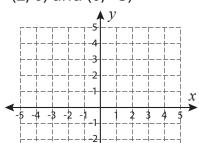
## Find the Slope

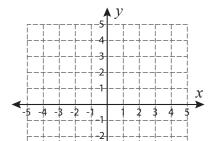
Graph a line segment by joining the given pair of points. Find the slope.

1) (2, 0) and (0, -3)

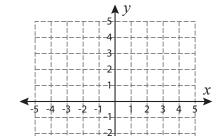
4)



2) (4, 5) and (2, 1)



3) (3, 5) and (-4, -4)



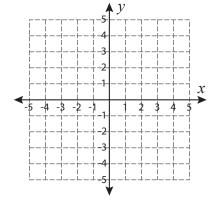
Preview

Become a member to unlock unrestricted access to both printable and online worksheets.

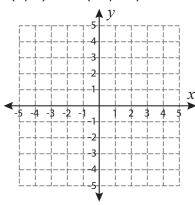
www.tutoringhour.com

7) (-4, -3) and (3, -3)

Slope =

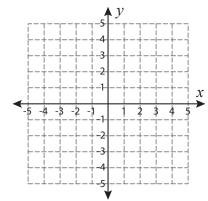


8) (1, 1) and (–1, –5)



Slope =

9) (-5, -3) and (-1, 0)



Slope = \_\_\_\_\_