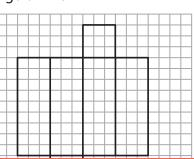
$\Box = 1 \text{ ft}^2$ 

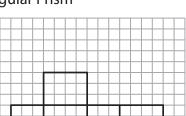
## **Surface Area of 3D Figures Using Nets**

Count the squares and find the surface area of each shape represented by its net.

1) Rectangular Prism



2) Rectangular Prism



Sι

## Preview

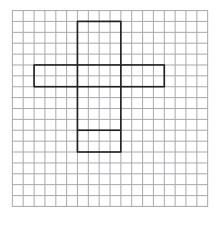
3) Cı

Become a member to unlock unrestricted access to both printable and online worksheets.

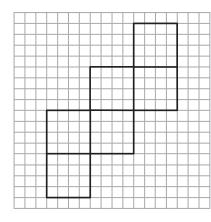
Sι

www.tutoringhour.com

5) Rectangular Prism



6) Cube



Surface Area = \_\_\_\_\_