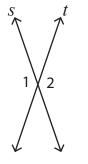
Pairs of Angles

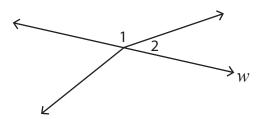
In each figure, identify $\angle 1$ and $\angle 2$ as adjacent, vertical, or linear.

1) *s* and *t* are straight lines.



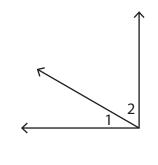
vertical angles

3) *w* is a straight line.



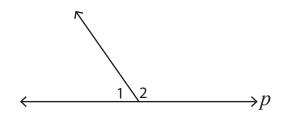
adjacent and linear angles

5)



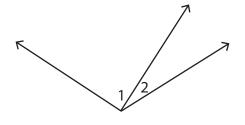
adjacent angles

2) *p* is a straight line.



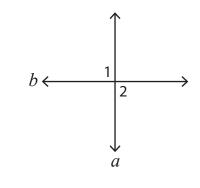
adjacent and linear angles

4)



adjacent angles

6) *a* and *b* are straight lines.



vertical angles

Answer Key